

a **GMi** company,



Product Collection

Handcrafted Display Cases



a GMi company...

Handcrafted in the U.S.A. since 1889.

Why Waddell?

For more than a century craftsmen have been carefully constructing Waddell Display Cases in the time-honored tradition of Waddell quality. These skilled artisans use only the finest materials to manufacture a wide variety of display cases with the quality of fine furniture. Our craftsmen combine today's technology and designs with yesterday's personal commitment to constructing the finest U.S.A. made cases available.

Thousands of Waddell cases from free-standing and wall-mounted pieces in hardwoods to metal finishes have been selected by schools, businesses, and institutions to promote enduring pride and enthusiasm for their most valued accomplishments. The Waddell brand of display cases has been part of the Ghent Manufacturing family of brands since 1986 and continues to be made in the Waddell tradition of American craftsmanship.

The difference between a Waddell showcase and others is in the details. This distinctive level of quality can be touched and seen in the solid, well-constructed fit and finish of every Waddell case. Tempered glass exteriors, adjustable shelves, and built-in floor levelers are among the extraordinary traits found in a typical Waddell case.

When you select a product from the Waddell collection, you can be confident that you are investing in the best combination of style, durability, and value available in a showcase for prized trophies and treasured symbols of success. When you select the strength, durability, beauty, and tradition of Waddell, your accomplishments will be elegantly displayed and your legends will live on for many years to come.

We invite you to view the many styles of traditional and contemporary Waddell cases shown in this collection. Quotations for customized products are also available.





Lifetime Warranty

At Waddell, we take pride in the quality of our cases and your satisfaction with their craftsmanship. Thus, Waddell warrants our cases to be free from defects in material and workmanship under normal use and care. Waddell's Limited Lifetime Warranty covers replacement of parts and material. You can trust Waddell to be the leader in the display case industry with quality that will last a lifetime.

LIFETIME WARRANTY

See www.waddellfurniture.com/warranty for more details

Information current as of August 2013. For up-to-date information please visit www.waddellfurniture.com

Top Selling Cases	
Varsity	
Heritage	4
Reliant	6
Premium Cases	
Edge	8
Quantum	10
Contempo	12
Quality Cases	
Quality Cases	
Spirit	
Prominence	16
Prominence Spotlight	18
Challenger	19
Monarch	20
Keepsake	21
Visions	22
Colossus	
Merchandiser	24

Select Wall Cases	
Messenger	25
Heirloom	25
Champion	26
Legacy	26
Specialty	27

Recessed Cases	
Custom Recessed Ca	ases28

Reference Guide			
Finishes & Color Optio	ns30	&	31
Custom Options & Ligh	nting 32	&	33





Varsity Series

Designed with timeless elegance of classic furniture, our premium Varsity Series cases are so well crafted they complement any decor. Whether you choose a hinged or sliding door, a Varsity display case is the clear choice when only the best will do. Cove molding beautifully accents the exterior of these solid oak and oak veneer cases. The built-in lighted cornice highlights your collection on three adjustable shelves while quality locks and tempered glass provide added security. To showcase your finest accomplishments, choose the classic styling of the Varsity Series.



Classic Professionalism



791 4' Varsity Floor Case

(Pictured in Carmel Oak with Mirror backing)

Oak framed case with 3 full-length adjustable shelves and hinged doors with built-in lighting.

77"H x 48"W x 18"D



792 2' Varsity Floor Case

(Pictured in Cherry Oak with Mirror backing)

Oak framed case with 3 full-length adjustable shelves and hinged door with built-in lighting.

77"H x 25"W x 18"D

Product	Item No.	Size $(H \times W \times D)$
Corner Case	793	77" x 28" x 28"
4' Floor Case	691	77" x 48" x 18"
3' Floor Case	694	77" x 36" x 18"
4' Floor Case	791	77" x 48" x 18"
2' Floor Case	792	77" x 25" x 18"



793 Varsity Corner Case

(Pictured in Espresso with Mirror backing)

Oak framed case with 3 full-length adjustable shelves and hinged doors with built-in lighting.

77"H x 28"W x 28"D



3' Varsity Floor Case

(Pictured in Cherry Oak with Plaque Fabric backing)

Oak framed case with 3 full-length adjustable shelves and sliding doors with built-in lighting.

77"H x 36"W x 18"D

Wood Color Options



Back Panel Options

691

4' Varsity Floor Case

(Pictured in Autumn Oak with

Oak framed case with

with built-in lighting.

77"H x 48"W x 18"D

3 full-length adjustable

shelves and sliding doors

Plaque Fabric backing)









Heritage Series

With their traditional good looks and solid construction, Heritage Series cases will stand the test of time. These wooden display cases offer such premium features as sliding tempered glass doors, built-in locks, steel shelving hardware, and floor levelers. May also be used with a separate cornice lighting fixture for an enhanced presentation. Available in two distinct sizes and your choice of either oak or hardwood. With over a century of experience behind them, Heritage Series display cases continue to be a favorite.



Tradition Revealed



891 with 8931 4' Heritage Floor Case (with optional cornice)

(pictured in Espresso with Mirror backing)

Oak framed case with 4 half-length adjustable shelves, and optional lighting.

76"H x 48"W x 18"D

(including 10"H base & 6" optional cornice)



4' Heritage Floor Case

(pictured in Honey Maple with White backing)

Hardwood framed case with 4 half-length adjustable shelves.

70"H x 48"W x 18"D

(including 10"H base)



89493' Heritage Countertop Case

(pictured in Carmel Oak with Plaque Fabric backing)

Oak framed case with 1 full-length adjustable shelf.

40"H x 36"W x 14"D

(including 10"H base)

Product	Item No.	Size $(H \times W \times D)$
4' Floor Case	891	70" x 48" x 18"
3' Floor Case	8949	40" x 36" x 14"

autumn oak autumn oak carmel oak espresso cherry oak honey maple cordovan danish walnut

Back Panel Options









Reliant Series

Reliant Series combines the strength and durability of aluminum with the engaging look of wood. Anodized aluminum framing secures the sliding glass doors and incorporates a built-in lock. The accent wood, which comes in oak veneer or wood-grained vinyl, completes the design for a clean, uncluttered appearance. Reliant Series display cases may be used with a separate cornice lighting fixture for an enhanced presentation. Ideal for either traditional or contemporary settings, the Reliant Series is a value-packed choice for the protected display of your treasured memorabilia.



Carmel Oak finish, Dark Bronze frames, and Mirror backing

Stands the Test of Time



2074 4' Reliant Floor Case

(pictured in Carmel Oak base, Dark Bronze frame & Mirror backing)

Aluminum framed case with 4 half-length adjustable shelves.

72"H x 48"W x 16"D

(including 12"H base)



2075 with 2172-5 5' Reliant Floor Case with optional cornice

(pictured in Autumn Oak base, Satin Natural frame & White backing)

Aluminum framed case with 4 half-length adjustable shelves.

80"H x 60"W x 16"D

(including 12"H base & 8"H optional cornice)



2076

6' Reliant Floor Case

(pictured in Carmel Oak base, Satin Natural frame & White backing)

Aluminum framed case with 4 half-length adjustable shelves.

72"H x 72"W x 16"D

(including 12"H base)



2281

3' Reliant Countertop Case

(pictured in Walnut base, Satin Natural frame & Plaque Fabric backing)

Aluminum framed case with 1 full-length adjustable shelf.

40"H x 36"W x 14"D

(including 10"H base)

Base Options



autumn oak (veneer)



carmel oak (veneer)



walnut (vinyl)



light oak (vinyl)

Back Panel Options



plaque fabric



white laminate



mirror back

Aluminum Frames



satin natural



champagne



dark bronze



Product	Item No.	Size $(H \times W \times D)$
4' Case	2074	72" x 48" x 16"
5' Case	2075	72" x 60" x 16"
6' Case	2076	72" x 72" x 16"
3' Case	2281	40" x 36" x 14"

 $\ensuremath{^{*}}$ Custom backs available in cork, fabric, laminate and vinyls.



Edge Series

At the intersection of elegance and functionality is Edge. 3/8" tempered glass shelves simply float in mid air with minimal hardware to block your view. Edge features unique adjustable suspension rod support shelving system and long-lasting LED lighting for a purely contemporary edge. Satin Natural or Dark Bronze Aluminum framing secures the sliding glass doors and incorporates a built-in lock. Standard and custom laminates or colored backing are all available. 4" high case topper. Choose any Wilsonart laminate with any Morbern fabric to make your perfect combination.





Black base, Satin Natural aluminum frame, and Pale Green backing

Obstacles Disappear



91 2' Edge Floor Case

(pictured in Morro Zephyr laminate, Satin Natural frame & Silk backing)

Aluminum Framed Case with 2 full-length suspended shelves, 3 LED puck lights, one hinged door.

76"H x 24"W x 20"D

(including 6"H base)



92

4' Edge Floor Case

(pictured in Black laminate, Satin Natural frame & Terracotta backing)

Aluminum Framed Case with 2 full-length suspended shelves, 5 LED puck lights, 2 sliding doors.

76"H x 48"W x 20"D

(including 6"H base)



93 2' Edge Floor Case

(pictured in Carbon Mesh laminate, Satin Natural frame & Pale Green backing)

Aluminum Framed Case with 2 full-length suspended shelves, 3 LED puck lights, one hinged door.

76"H x 24"W x 20"D

(including 12"H base)

I			
L	_	_	

white

94 4' Edge Floor Case

(pictured in Black laminate, Satin Natural frame & blue steel backing)

Aluminum Framed Case with 2 full-length suspended shelves, 5 LED puck lights, 2 sliding doors.

76"H x 48"W x 20"D

(including 12"H base)

Product	Item No.	$\textbf{Size} \; (H \; x \; W \; x \; D)$
2' Case - 6" Base	91	76" x 24" x 20"
4' Case - 6" Base	92	76" x 48" x 20"
2' Case - 12" Base	93	76" x 24" x 20"
4' Case - 12" Base	94	76" x 48" x 20"

^{*} Custom backs available in cork, fabric, laminate, veneers, and vinyls.

Base and top available in custom laminates.





Quantum Series

Making the most of being the best! Waddell's stunning line of contemporary cases, the Quantum Series, lets you make a striking yet exquisite statement about your accomplishments. Quantum Series cases feature furniture-grade laminate bases and tops in your choice of Cherry, Brushed Silver, or the new Elm finish. Curved tempered glass doors provide an elegant look to each case. The black textured backing on each case is designed to reduce glare and draw attention to your cherished achievements displayed inside. Each case is carefully crafted to the exact standards that have been the hallmark of Waddell products for more than a century.



Cherry laminate base

Sleek and Sophisticated



51142" Quantum Floor Case

(pictured in Brushed Silver)

Laminate Case with 3 full-length shelves.

73"H x 42"W x 12"D (with built-in lighting)



51229" Quantum Floor Case

(pictured in Cherry)

Laminate Case with 3 full-length shelves.

73"H x 29"W x 12"D (with built-in lighting)



51316" Quantum Floor Case

(pictured in Brushed Silver)

Laminate Case with 3 full-length shelves.

73"H x 16"W x 12"D (with built-in lighting)



514 42" Quantum Wall Case

(pictured in Cherry)

Laminate Case with 2 full-length shelves.

44"H x 42"W x 12"D (with built-in lighting)

Product	Item No.	Size $(H \times W \times D)$
42" Floor Case	511	73" x 42" x 12"
29" Floor Case	512	73" x 29" x 12"
16" Floor Case	513	73" x 16" x 12"
42" Wall Case	514	44" x 42" x 12"





Contempo Series

The Waddell Contempo Display Cases Series blends clean lines with bold contrasting materials to bring a modern style into your space. The fusion of laminate bases and aluminum framing with frosted glass sides makes an artistic statement. With its unique side entry, Contempo's design surrounds a clean, seamless front to parade your prized possessions in high style. All cases come complete with built-in lighting.



Unique Side Entry



3' Contempo Floor Case

(pictured in Cherry base, Satin Natural aluminum frame, and Black backing)

Wood laminate and aluminum construction medium floor case with 3 full-length shelves.

72"H x 36"W x 14"D

(with built-in lighting)



4' Contempo Floor Case

(pictured in Light Maple base, Satin Natural aluminum frame, and Black backing)

Wood laminate and aluminum construction full floor case with 3 full-length shelves.

72"H x 48"W x 14"D

(with built-in lighting)



603

3' Contempo Wall Case

(pictured in Cherry base, Satin Natural aluminum frame, and Black backing)

Wood laminate and aluminum construction wall case with 1 full-length shelf.

Back Panel Options

44"H x 36"W x 14"D


(with built-in lighting)

Product	Item No.	Size $(H \times W \times D)$
3' Floor Case	601	72" x 36" x 14"
4' Floor Case	602	72" x 48" x 14"
3' Wall Case	603	44" x 36" x 14"

Laminate Finishes



^{*} Custom back panels and laminates available.





Spirit Series

Waddell's Spirit Series cases will make you shout for joy. The perfect solution to show off your school pride or to add color to your business. Anodized aluminum frames in your choice of 3 finishes, 3 sizes, and 3 backings allow expression of your entire organization. Sliding tempered glass doors with locks, 4 adjustable shelves half length, and choice of 10 vibrant colors. Add the optional cornice/lighting fixture to really accentuate your most memorable achievements.



Purple base, Champagne aluminum frame, and Plaque Fabric backing

Show Your School Spirit



374 4' Spirit Floor Case

(pictured in Goldenrod base, Dark Bronze aluminum frame, and White backing with cornice)

Aluminum framed case with 4 half-length adjustable shelves.

72"H x 48"W x 16"D

(including a 12"H base)



3755' Spirit Floor Case

(pictured in Red base, Champagne aluminum frame, and Plaque Fabric backing)

Aluminum framed case with 4 half-length adjustable shelves.

72"H x 60"W x 16"D

(including a 12"H base)



376 6' Spirit Floor Case

(pictured in Blue base, Dark Bronze aluminum frame, and White backing)

Aluminum framed case with 4 half-length adjustable shelves.

72"H x 72"W x 16"D

(including a 12"H base)

Base Color Options



Back Panel Options

Aluminum Frames



NOTE: For exact colors request samples

Product	Item No.	Size $(H \times W \times D)$
4' Floor Case	374	72" x 48" x 16"
5' Floor Case	375	72" x 60" x 16"
6' Floor Case	376	72" x 72" x 16"



Prominence Series

Show it off in high style in a Prominence Series display case. The multi-faceted aluminum framing and hexagon-shaped corners link to form Prominence's distinctive contemporary design. Durable as well as attractive, Prominence offers such premium features as tempered glass, built-in locks, and steel shelf pins placed in uprights. The 441 and 442 floor units come complete with interior lighting for added emphasis. Select from seven different showcase configurations.



Durable and Attractive



4' Prominence Floor Case

(pictured in Dark Bronze aluminum frame)

Aluminum framed case with 2 full-length adjustable shelves.

78"H x **48"W** x **18"D** (441 with built-in lighting)



442 | 446 2' Prominence Floor Case

(pictured in Dark Bronze aluminum frame)

Aluminum framed case with 2 full-length adjustable shelves.

78"H x 24"W x 24"D (442 with built-in lighting)



443 3' Prominence Countertop Case

(pictured in Chrome aluminum frame)

Aluminum framed case with 1 full-length adjustable shelf.

40"H x 36"W x 14"D



439 | 440 Prominence Corner Case

(pictured in chrome aluminum)

Aluminum framed case with 2 full-sized adjustable shelves, hinged tempered glass door with lock, and adjustable floor levelers.

77"H x 28"W x 28"D (439 with built-in lighting)

Product	Item No.	$\textbf{Size} \; (H \; x \; W \; x \; D)$
4' Floor Case	441 (lights) / 445	78" x 48" x 18"
2' Floor Case	442 (lights) / 446	78" x 24" x 24"
3' Floor Case	443	40" x 36" x 14"
3' Wall Case	444	30" x 36" x 14"
Corner Case	439 (lights) / 440	77" x 28" x 28"



444 3' Prominence Wall Case

(pictured in dark bronze aluminum)

Aluminum framed wall-mountable case with 1 full-length adjustable shelf.

30"H x 36"W x 14"D

Aluminum Frames

chrome



dark bronze

Back Panel Options



plaque fabric

* Custom backs available in fabric, laminate and vinyls; base available in custom laminates.

Prominence Spotlight

Prominence Spotlight's raised base has been designed to focus the attention onto your display. The 24" base features a locking access door for convenient interior storage. Halogen lighting available.

For more information, visit WaddellFurniture.com/Prominence



447 / 448 2' Prominer

(pictured in dark

Aluminum fra full-length adj locking access

72"H x 24"W

(447 with built-in



4' Prominence Spotlight

(pictured in chrome aluminum)

Aluminum framed case with 2 full-length adjustable shelves and locking access door in base.

72"H x 48"W x 18"D

(449 with built-in lighting)

8 nce Spotlight bronze aluminum)	
amed case with 2 justable shelves and ss door in base.	
N x 24"D in lighting)	

Locking access door for convenient interior storage

Product	Item No.	Size $(H \times W \times D)$
4' Spotlight Case	449 (lights) / 450	72" x 48" x 18"
2' Spotlight Case	447 (lights) / 448	72" x 24" x 24"

Aluminum Frames

Back Panel Options





plaque fabric



* Custom backs available in fabric, laminate and vinyls; base available in custom laminates for an additional fee.



Challenger Series

If you need a trophy case that will stand up to the rigors of a busy hallway, a crowded entrance way, or an industrial break room, you need the heavy-duty construction of the Challenger Series. Built tough, Challenger Series cases are fabricated with anodized aluminum extrusions, steel shelving hardware, 1/4" plate glass shelves, and sliding tempered glass doors with built-in locks for durable performance. Available in widths from 48" up to a roomy 144". Challenger Series comes in your choice of three different designs. Made to withstand real world conditions.

For more information, visit WaddellFurniture.com/Challenger



1100 Challenger Case with Tube Legs

(pictured in Satin Natural frame with White backing)

Aluminum framed case with adjustable shelves. $66"H \times 16"D$

Multiple Widths - 48" 60" 72" 96" 120" 144" (including 18" H tube legs)



Challenger Case with Black Laminate Base

(pictured in Satin Natural frame, Black base & Cork backing)

Aluminum framed case with adjustable shelves. $66"H \times 16"D$

Multiple Widths - 48" 60" 72"

(including an 18" black laminate base)

NOTE: 1300 standard with black laminate base only



1000 Challenger Case with Vinyl Base


(pictured in Dark Bronze frame, Light Oak base & Plaque Fabric backing)

Aluminum framed case with adjustable shelves. **66"H x 16"D**

Multiple Widths - 48" 60" 72" 96" 120" 144"

Product	Item #	Size (H x D)
Vinyl Base Floor Case	1000	66" x 16"
Laminate Base Floor Case	1300	66" x 16"
Tube Leg Floor Case	1100	66" x 16"

Available Widths: (48" 60" 72" 96" 120" 144") (1300 available in 4' 5' 6' only)



* Custom back panels and laminates available for an additional fee.



Monarch Series

The uncommon look of the Monarch Series is a great way to house your extraordinary accomplishments. Monarch dresses up its surroundings with any of the three soft laminate choices available for the base. Anodized aluminum framing secures the tempered glass doors and built-in lock.

For more information, visit WaddellFurniture.com/Monarch



571 | 572

4' Monarch Floor Case

(pictured in Satin Natural frame, Silver Swirl base & White backing)

Aluminum framed case with sliding glass doors, 12" H base, and 4 halflength adjustable glass shelves.

72"H x 48"W x 16"D

(571 with built-in lights)


573 | 574 6' Monarch Floor Case

(pictured in Dark Bronze frame, Black Marble base & White backing)

Aluminum framed case with sliding glass doors, 12" H base, and 4 half-length adjustable glass shelves.

72"H x 72"W x 16"D

(573 with built-in lights)



575 | 576 2' Monarch Floor Case (pictured in Champagne frame, Beige Stone base & Mirror backing)

Aluminum framed case with hinged glass door, 12" H base, and 3 full shelves with adjustable clips.

72"H x 24"W x 24"D (575 with built-in lights)



Product	Item No.	$\textbf{Size} \; (\textbf{H} \; \textbf{x} \; \textbf{W} \; \textbf{x} \; \textbf{D})$
4' Floor Case	571 (lights) / 572	72" x 48" x 16"
6' Floor Case	573 (lights) / 574	72" x 72" x 16"
2' Floor Case	575 (lights) / 576	72" x 24" x 24"

Base Options



beige stone



silver swirl



black marble



mirror back

plaque fabric

white laminate

Back Panel Options

Aluminum Frames



satin natural



dark bronze



champagne



Keepsake Series

Keepsake Series cases are rugged repositories for archival quality collections. Museums, libraries, historical societies or any organization that needs a secure way to present valuable objects will appreciate the craftsmanship whether you select a tabletop model or a 4024 free-standing floor case. Tabletop units offer either a hinged top or sliding rear doors and come with four black-coated steel legs.

For more information, visit WaddellFurniture.com/Keepsake



(pictured in Satin Natural frame, Autumn Oak base & Glass backing)

Aluminum framed case with 3 adjustable shelves.

72"H x 24"W x 24"D (including a 12"H base)



31 Keepsake Tabletop Case

(pictured in Dark Bronze)

Aluminum framed case with 28" steel tube legs.

Multiple Sizes: 10"H x 48"W x 24"D I 10"H x 60"W x 30"D (Overall height of 38")



Product	Item No.	Size $(H \times W \times D)$
2' Floor Case	4024	72" x 24" x 24"
4' Tabletop Case w/ Legs	3148	10" x 48" x 24"
5' Tabletop Case w/ Legs	3160	10" x 60" x 30"

Wood I	Base	Vinyl B	ase
	autumn oak		walnut
	carmel oak		light oak
Alumi	num Frames	Back F	Panel Options
	satin natural	G	glass back (4024)
	dark bronze		mirror back (4024)

champagne

Visions Series

Make our Visions yours! Whether displaying your proudest achievements or your local artisans' creations, the choice is clear. The puck spotlight is sure to accent just the right piece on one of the three tempered glass shelves, catching the eye of all who pass by. Visions Series cases are the perfect solution for showing off those special treasures.

For more information, visit WaddellFurniture.com/Visions







322CB **Visions Floor Case**

Powder-coat finish floor case with 3 full-length shelves.

73"H x 171/4"W x 171/4"D (built-in lighting)

Product	Item No.	Size $(H \times W \times D)$
Black Floor Case	322CB-BK-BK	73" x 17¼" x 17¼"
Silver Floor Case	322CB-SV-SV	73" x 17¼" x 17¼"
Hammertone Floor Case	322CB-HS-HS	73" x 17¼" x 17¼"

Aluminum Powder-coated Frames





Colossus Series

If you require ample room for a large display, the Colossus Series is for you. Aluminum framing secures the sliding tempered glass doors and incorporates a built-in lock. The minimal base design allows for maximum viewing potential.

For more information, visit WaddellFurniture.com/Colossus





(pictured in Satin Natural frame with White backing)

Aluminum framed case with 8 half-length adjustable shelves.

66"H x 60"W x 20"D

(including a 6"H black base)

2606 6' Colossus Floor Case

(pictured in Champagne frame with White backing)

Aluminum framed case with 8 half-length adjustable shelves.

66"H x 72"W x 20"D

(including a 6"H black base)

Aluminum Frames	Back Panel Options
satin natural	plaque fabric
dark bronze	white laminate
champagne	

^{*} Custom backs, bottoms, and base laminates available.

Product	Item #	$\textbf{Size} \; (H \; x \; W \; x \; D)$
5' Floor Case	2605	66" x 60" x 20"
6' Floor Case	2606	66" x 72" x 20"

Merchandiser Series

Ideal for a retail environment, Merchandiser Series cases offer high visibility yet restrict access. These well-made store fixtures are constructed of aluminum framing and are accented with a wood-grained vinyl base. Available in three lengths, these showcases provide ample space for your display.

For more information, visit

WaddellFurniture.com/Merchandiser

2010-4

4' Merchandiser Floor Case

(pictured in Dark Bronze)

Aluminum framed case with 3 full-length adjustable shelves.

40"H x 48"W x 20"D

(including a 10"H base)





2010-5 5' Merchandiser Floor Case

(pictured in Satin Natural frame with Lite Oak base)

Aluminum framed case with 3 full-length adjustable shelves.

40"H x 60"W x 20"D

(including a 10"H base)

Product	Item No.	$\textbf{Size} \; (\textbf{H} \times \textbf{W} \times \textbf{D})$
4' Floor Case	2010-4	40" x 48" x 20"
5' Floor Case	2010-5	40" x 60" x 20"
6' Floor Case	2010-6	40" x 72" x 20"



6' Merchandiser Floor Case

(pictured in Champagne frame with Walnut base)

Aluminum framed case with 3 full-length adjustable shelves.

72"W x 40"H x 20"D

(including a 10"H base)

Aluminum Frames		Vinyl Base	
	satin natural		walnut
	dark bronze		light oak
	champagne		

 * Custom backs, bottoms, and bases available.

Messenger Series

77-3624 | 77-3648 | 77-3672 | 77-4848 | 77-4872

Messenger Series bulletin board display centers provide a stylish way to keep posted material clean and neat, protect against vandalism, and control access to the posting surface. These premium oak cabinets are perfect for lobbies, hallways, classrooms, and conference rooms. Made with solid oak framing.

For more information, visit WaddellFurniture.com/Messenger

Product	Item No.	$\textbf{Size} \; (\textbf{H} \; \textbf{x} \; \textbf{W} \; \textbf{x} \; \textbf{D})$
1 Hinged Door	77-3624	36" x 24" x 2"
2 Hinged Door	77-3648	36" x 48" x 2"
3 Hinged Door	77-3672	36" x 72" x 2"
3 Hinged Door	77-4848	48" x 48" x 2"
3 Hinged Door	77-4872	48" x 72" x 2"





Back Panel Options

plaque fabric

white laminate

mirror back

Wood Color Options



autumn oak



carmel oak



cherry



espresso



honey maple



danish walnut



cordovan

Heirloom Series

894 | 8903 | 890

A beautiful way to display your prized possessions is inside a solid oak or hardwood framed Heirloom Series wall-mounted display case. These versatile wooden cases are ideal for areas where space is at a premium, and can even be used as countertop displays. Available in two depths; the rich oak or hardwood tones of this series will attractively showcase your collectibles.

For more information, visit WaddellFurniture.com/Heirloom

Product	Item No.	Size $(H \times W \times D)$
Wall Case 1 Shelf	894	30" x 36" x 14"
Wall Case 5 Shelves	8903	30" x 36" x 8"
Wall Case 3 Shelves	890	30" x 36" x 8"

Champion Series

2282 | 2040 | 1200

Champion Series wall-mounted cases are the ideal choice when space is limited. Strong anodized aluminum framing houses tempered glass and comes complete with built-in locks. Available in a variety of heights and lengths, these attractive cases can be mounted next to each other to create an entire wall display. 2040 Champion cases come complete with steel standards and brackets for secure mounting.

For more information, visit WaddellFurniture.com/Champion



Alumir	num Frames	Back Pa	anel Options
	satin natural		plaque fabric
	dark bronze		white laminate
	champagne (2282 & 2040)		cork (1200)
			mirror back (2282)

Product	Item No.	Size (H x W	/ x D)
Wall Case 1 Shelf	2282	30" x 3	36" >	< 14"
Wall Case 4 Half Shelves ¹	2040	48"	Χ	16"
Wall Case 6 Half Shelves ²	1200	48"	Χ	16"

- ¹ Multiple Widths: 48" 60" 72"
- ² Multiple Widths: 48" 60" 72" 96" 120" 144"



Pictured in 885 Series (shown with plaque fabric backing & custom header)

Pictured in 88 Series (shown with cork backing)

Legacy Series

885 | 88

Framed in solid oak with an Autumn Oak finish and brushed gold aluminum, Legacy Series display cabinets are clear favorites for posting plaques, ribbons, citations, awards, and announcements. These handsome wall-mounted cases are ideal for high-traffic areas, extending only four inches from the wall.

For more information, visit WaddellFurniture.com/Legacy

Product	Item No.	$\textbf{Size} \; (H \; x \; W \; x \; D)$
Wall Display (5" Hea	der) 885	42" x 50" x 4"
Wall Display ¹	88	Multiple Sizes
¹ Multiple Sizes A 48"W x 36"H 48"W x 48"H	vailable: 60"W x 36"H 60"W x 48"H	72"W x 36"H 72"W x 48"H

Wood Color Options	Back Panel Options
autumn oak	plaque fabric
Aluminum Frames	natural cork
champagne	

^{*} Custom corks and tackable fabrics available

Specialty Cases

With their traditional good looks and solid construction, Waddell cases will stand the test of time. These wooden specialty cases offer premium features. Available in two distinct sizes. With over a century of experience behind them, Waddell display cases continue to be a favorite.

For more information, visit WaddellFurniture.com/Specialty



88-1530K-PB Specialty Case

Autumn Oak framed case with plaque fabric back.

15"H x 30"W x 31/2"D

Wood Color Options

Back Panel Options



autumn oak

plaque fabric

88-3030K-PB Specialty Case

Autumn Oak framed case with plaque fabric back.

30"H x 30"W x 31/2"D

Wood Color Options

Back Panel Options




autumn oak



plaque fabric











Recessed Cases

Whether part of a remodeling project or new construction, Waddell Recessed Cases are the perfect fit. The built-into-the-wall design allows for a high degree of security with an absolute minimum of free space. Sliding tempered glass doors with ground-in finger pulls, built-in locks, steel shelving hardware, and white laminate interior side panels are standard. Special design allows for easy installation by a qualified installer and a precise fit into rough wall openings.

Our Customer Service Representatives are standing by to answer all your custom questions.



Turn-key Solution

Customize it! Just give us your rough opening size and we'll design a case custom made. A turn-key solution, our cases are fully equipped when they arrive with customized back, sides, top, and bottom; tempered glass shelving and supports; sliding or hinged glass doors with built-in lock, and optional lighting. Challenge us with your unusual size or requirements.

Examples from opposite page:

- 48"H x 144"W x 11"D This 12' wide opening contains two 6' cases, each with two 36" sliding glass doors and 6" deep shelves.
- 48"H x 96"W x 16"D This standard 8 foot opening contains one large case with 2 sets of sliding doors (four 24" doors), with a strip of mullion down the middle for stability, and 12" deep shelves. Box is fully open. Shown here with custom molding added on-site.
- 3 36"H x 192"W x 16"D This 16 foot opening contains two 8' cases. Actual box size is adjusted down to allow for a 24" spacer in order for the units to be placed next to each other within the opening.
- 60"H x 24"W x 12"D These tall and thin cases are each made with one case and fully framed hinged door measuring 24"W x 60"H with 8" shelves.



Pictured in Dark Bronze frame, White Laminate sides & backing



Standard Sizes

48"L x 48"H x 16"D | 60"L x 48"H x 16"D 72"L x 48"H x 16"D | 96"L x 48"H x 16"D

Custom Sizes

Width: Up to 96" opening for one box.

(Rough opening can be wider and contain multiple boxes)

Height: Up to 72" H for fully framed door; up to 60" H for

unframed door; up to 48" H for hinged door **Depth:** Overall case depth 4" up to 36" (standard is 16")

Back Sides and Top Color Options

(see pages 30 & 31 for details)



white laminate



cork

Plus, Custom laminates from.....







* Call customer service for all options

Specifications and Options

Shelving:

Glass shelves from 4" to 14" deep (standard is 12" for 16" deep case). By attaching standards to sides of case, shelves can be full depth on 48" case.

Sides, Top and Bottom:

White, veneers, vinyls, customer chosen laminates from Wilson Art, Formica, or Pionite Backs – cork, textiles, textiles over cork (tackable), white laminate, veneers, vinyls, customer chosen laminates from Wilson Art, Formica, or Pionite

Doors:

Sliding or hinged tempered glass doors

Lighting:

Optional box fluorescent lighting mounted inside of the box. Minimum 15" deep opening for lighting.

Miscellaneous:

1" flange surrounds the case and a 2" face to create a finished look on-site, and it is ultra thin (1/16") to fit snugly against the wall.

Actual case measurements will be approximately $\frac{1}{2}$ " less than overall opening to allow for adjustments on location.

Drawings will be provided and need field verification before production begins.

When multiple boxes are utilized, a 2 ¼" spacer (wood) is provided for connecting the boxes side by side.

Frames & Finishes

Oak Wood



Carmel Oak





Hardwood Wood







Honey Maple

Walnut

Cordovan

Vinyl





Light Oak

Anodized Aluminum Framing Options









Dark Bronze

Satin Natural

Champagne

Chrome (Prominence Exclusive)

Base Laminate (Solid colors available with Spirit Series)







Goldenrod









Orange

Black





Forest Green

Red



Royal

Kelly Green

Monarch Series Laminates Beige Stone

Maroon



Monarch Series Laminates Black Marble



Monarch Series Silver Swirl

Quantum Series Laminate







Wilsonart Laminate (Available with Edge Series)



Carbon Mesh









*Custom laminates also available for an additional fee.

Black

^{*}Due to variations in printing, color swatches may not be exact. Samples available upon request.

Back Panel Options

Standard Back







Cork





Cork - Natural

Cork - Tan

Cork - Steel Gray Cork - Blue

Standard Fabric





Platinum

Optional Fabrics




Morbern Fabrics (Available with Edge Series)



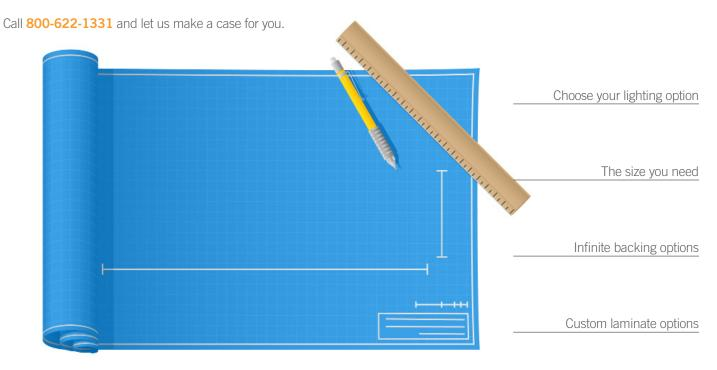
^{*}All fabric backs can be tackable surfaces for both look and functionality.

^{*}Custom fabrics also available.



Customize Any Case for Your Space

Waddell furniture extends beyond our widely produced standard cases. Featuring exquisite artistry and craftsmanship, our team can create cases to your exact specifications. Whether you want to match fabrics or finishes or even fit between pillars, we can customize for you. Challenge us with your craziest idea and see what we can do.











Lighting Options

Lighting can be an important factor in effectively displaying your most valued items of pride and achievement.

Many Waddell display cases come with optional lighting capabilities. Check the product listing to determine if lighting is available on your preferred display case.

LIGHTING OPTIONS AVAILABLE



Halogen Spotlights are commonly referred to as "Puck Lights" due to their cylinder shape and closely resemble a hockey puck. The 120-volt lights offer a sleek, low profile that proves a targeted lighting option. The Halogen lights provide a high degree of color rendering to better showcase the true colors of your display. These 2 %" diameter lights will typically last over 2,500 hours of usage. Halogen Spotlights utilize a 3-prong grounded plug and feature an in-line on/off switch.

Available In: Monarch, Prominence, Prominence Spotlight, Quantum, Visions, Contempo, & Varsity



Traditional fluorescent lights are an energy-efficient choice, giving out the most light per wattage. The 120-volt lights provide an equal overall lighting coverage. Fluorescent lights will typically last over 10,000 hours of usage. The fluorescent lights utilize 3-prong ground plug and feature a top-mounted on/off switch. Fluorescent bulbs not included.

Available In: Challenger, Colossus, Harbor, Heritage, Merchandiser, Champion & Reliant



LED lights are the leading energy-efficient choice, giving out the most light per wattage. LED lights typically last up to 50,000 hours of continuous lighting.

Available In: Edge

Replacement Lighting

Depending on usage, bulbs may occasionally need to be replaced and are therefore not included under warranty. Both Halogen and Fluorescent bulbs are readily available at most hardware, home center, or electrical supply stores. For more details please call customer service at (800) 622-1331



512 S. Washington St. | Greenfield, OH 45123 800.622.1331 | 937.981.7724 | waddellfurniture.com